

FREEJET DIRECT TO GARMENT PRINTER 330TX




Main Components and Parts for:

FREEJET



Main Components and Location For FreeJet 330 Models


Side View



Front View

Rear View

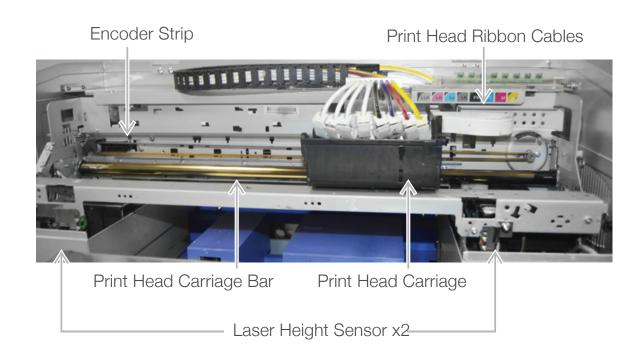






Main Components and Location For FreeJet 330 Models

Printing Components Under Cover



Printing Components Close Up





To keep up with production you never want to be out of something that can bring you to a standstill. Having inventory on supplies is crucial, running out of ink or pretreat during a job is added and unwanted pressure. The printer also has a few components that will need to be replaced over time.

The following list recommends what you should have on hand at all times to keep you and your printer ready for anything.





Supplies

Image	Part #	Part Description	On Hand Requirement
Sipect HK	DTGINKDPTW1L	Direct Ink White	1 Liter
DÎRECT INK	DTGINKDPTC1L	Direct Ink Cyan	1 Liter
DIRECT INK	DTGINKDPTM1L	Direct Ink Magenta	1 Liter
Minect INK	DTGINKDPTY1L	Direct Ink Yellow	1 Liter
DIRECT INK	DTGINKDPTK1L	Direct Ink Black	1 Liter
Dinect INK	DTGCL1L	Direct Ink Super Cleaner (For Wet Capping)	1 Liter



Supplies

Imag	je	Part #	Part Description	On Hand Requirement
	DIRECT INK	DTGSNCL125ML	Direct Ink Super Nozzle Cleaner	125ml
	Dieser INK	DTGLPT1G	Direct Ink Light Garment Pretreat	1 Gallon
	Sipect	DTGINKDPTM1L	Direct Ink Dark Garment Pretreat	1 Gallon
		SH250	Heat Press Sheets Silicone	250 sheets
	00000		Cleaning Applicators (Anti-Static)	10
			OmniPrint "Blue Grease" (For Carriage Bar)	1 Container



Parts

Image	Part Description	Recommended Replacement	On Hand Requirement
	Damper (8)	6 Months	4
	Pump/Capping Station	6-12 Months (Depending on use and Maintenance)	1
Encoder Strip	Encoder Strip	6-12 Months	1
	Ink Line Clips(8)	12 Months	4
ink Clip Lines	Ink Clip Lines(8)	12 Months	4
	Print Head	12-24 Months (Depending on use and Maintenance)	1